



#### Results Presentation November, 2015









Certain statements in this document may be forward-looking statements which are based on some assumptions and expectations of future events. Such forward-looking statements are subject to certain risks and uncertainties like regulatory changes, domestic or international economic developments, and many other factors that could cause the actual results to differ materially from those contemplated by the relevant forward-looking statements.

Further, past performance is not necessarily indicative of future results. Given these risks, uncertainties and other risk factors, viewers of this presentation are cautioned not to place undue reliance on these forward looking statements. Sutlej Textiles and Industries Ltd will not be in any way responsible for any action taken based on such statements and undertakes no obligation to publicly update, amend, modify or revise these forward-looking statements to reflect subsequent events or developments.

## Agenda









# Q2 & H1 FY16 – Key Business Update



#### **Acquisition of Birla Textile Mills**

- The transaction for acquisition of Birla Textile Mills (BTM) has been concluded on September 30, 2015 on receiving statutory approvals and payment of Rs 213.54 crore i.e. Rs 232.63 crore less term loans of Rs 19.09 crore outstanding as on appointed date of April 01,2015.
- BTM, with a capacity of 83,376 spindles manufactures cotton, synthetic & blended yarn in Grey & Dyed form
- STIL's total spinning capacity has enhanced to 3,77,112 spindles post-acquisition

#### Brown field project - Capacity Expansion of Value Added Products at Rajasthan

- Commenced work on the project adding 35,280 spindles at its Bhawanimandi, Rajasthan facility at a project cost of Rs. 270 crore
- Project to be funded by mix of internal accruals and debt
- Financial closure achieved
- Dedicated capacity focused towards producing Value Added Cotton Mélange and Cotton Blended Dyed Yarn



#### Home Textiles Division Expansion on track

- Expanding operations in Home Textiles division at Damanganga Home Textiles, Gujarat
- Post completion, the capacity in its existing facility will increase to 9.6 million metres p.a. from present 5 million metres p.a with a total project cost of Rs 88.5 crore
- Project is to be completed in phases; with first phase of 16 looms installed and commissioned in July 2015
- Increased presence in Home Textile segment will result in further strengthening of Company's end to end operations – Yarn to Home Textile

#### **Modernisation Update**

- Invested around Rs. 34 crore during H1FY16, towards technology up-gradation and debottlenecking, etc. This will result in further improvement of efficiencies and plant utilization
- Intends to deploy further amount of ~Rs. 62 crore during the year towards the same
- Besides the Board has also approved Rs. 29 crore for project of balancing equipments, etc. in Birla Textile Mills

## **Key Business Update**



#### **Credit Rating upgrade**

- CARE upgrades STIL rating to CARE AA- from CARE A+ signifying high degree of safety and CARE A1+ (A One Plus) for short term bank facilities
- India Ratings and Research Private Limited (FITCH Group) upgrades STIL to "IND AA-";
   Outlook Stable from IND A+ and IND A1+ (A one Plus) for short term bank facilities

Sutel textiles and industries limited



## Q2 & H1 FY16 - Financial highlights

## **Profitability Highlights**



Rs. In Cr	Q2 FY16 *	Q2 FY15	YoY %	H1 FY16*	H1 FY15	YoY %
Total income	626	468	34.0%	1,185	972	22.0%
Raw Material including increase/ decrease in stocks & goods purchased	374	277		697	588	
Employee Cost	59	44		115	85	
Other Expenses	114	79		215	161	
EBITDA	79	68	16.2%	158	137	15.2%
EBITDA margin (%)	12.6%	14.6%		13.3%	14.1%	
Depreciation	22	16		44	31	
Finance Cost	12	12		26	25	
Profit Before Tax	45	40	12.3%	88	80	9.7%
Тах	12	10		20	14	
Profit After Tax	33	30	8.9%	68	66	2.9%
Earnings Per Share (Rs)	20.27	18.60		41.60	40.42	

\* Note: The financial results for Q2 FY16 and H1 FY16 are inclusive of financial results of recently acquired unit Birla Textile Mills

## **Balance-sheet Highlights**



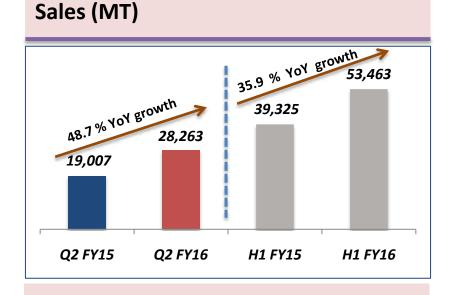
Rs. in Cr	Sep – 15*	Mar - 15
Shareholder's Fund	626	558
Share capital	16	16
Reserves & Surplus	610	542
Deferred Govt. Subsidies	2	2
Non-current liabilities	478	394
Long term borrowings	417	339
Other non-current liabilities	61	55
Current liabilities	544	387
Short term borrowings	285	182
Other current liabilities	259	205
Total Liabilities	1,650	1,341

Rs. in Cr	Sep – 15*	Mar - 15
Non-current assets	919	778
Fixed assets	816	687
Long-term loans and advances	53	41
Non Current Investments	50	50
Current assets	731	563
Inventories	384	321
Trade receivables	204	139
Cash and bank balances	7	3
Other current assets	136	100
Total Assets	1,650	1,341

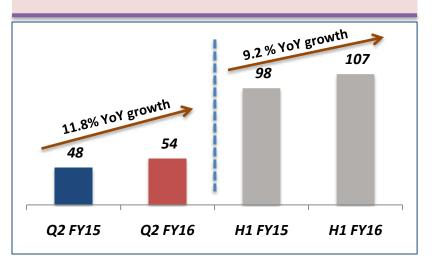
\* Note: Assets & Liabilities as on 30<sup>th</sup> September, 2015 are inclusive of Assets & Liabilities of recently acquired unit Birla Textile Mills

## Yarn Business – Q2 & H1 FY16

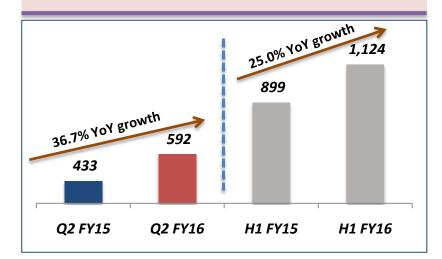




EBIT (Rs. Cr.)



Revenue (Rs. Cr.)



- \*\* Revenue at Rs. 592 crore for Q2FY16 improved as against Rs. 433 crore for the corresponding quarter last year; and Rs. 1,124 crore for H1FY16 improved as against Rs. 899 crore for the corresponding period last year mainly on account of
  - Creation of additional capacity for 0 producing value added Cotton Mélange and Cotton Blended Dyed Yarn and
  - Acquisition of Birla Textile Mills 0

This has enabled Company to sustain profitability 11





#### Mr. C. S. Nopany, Chairman

The Second Quarter of the year continued to witness challenges being faced by the economy at large due to global slowdown and stressed rural economy. As the outlook for the year 2015-16 continues to be grim, our focus on the value added dyed yarn products and additional capacity created last year for producing Cotton Mélange, Cotton Blended Dyed Yarns and acquisition of Birla Textile Mills (BTM) enabled us to sustain profitability.

Despite challenging headwinds for the sector with margins under pressure, we continue to concentrate on enhancing scale of operation which will allow us to deliver a consistent performance. Work on creating new capacities in our Rajasthan Textile Mills for producing value added products and expansion of Home Textiles is progressing as per schedule. Once completed, these will enable us enhance our domestic as well as global foot-print. Sutel textiles and industries limited



## **Corporate overview**

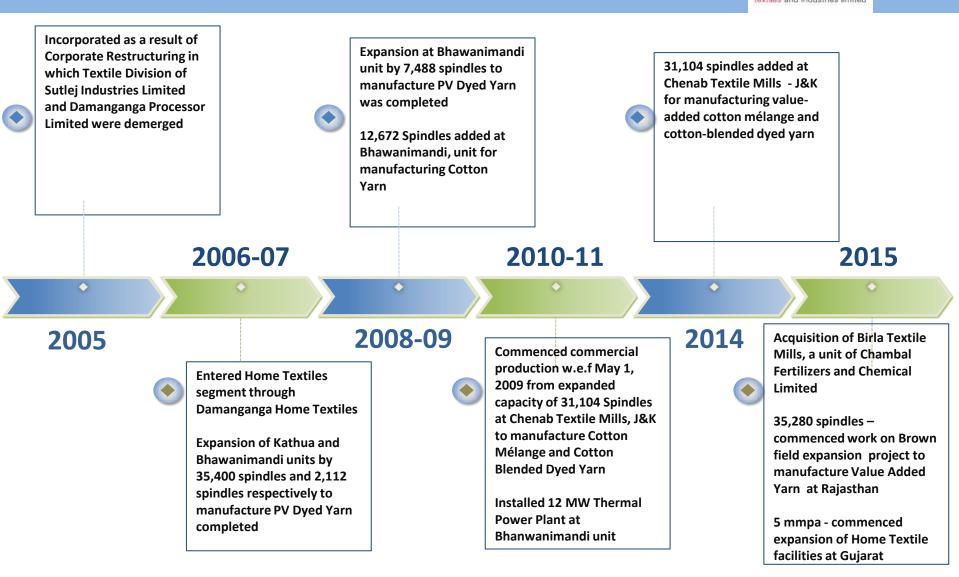
## **Company Overview**



- India's largest Spun-dyed Yarn manufacturer and leading textile player with presence across value chain – from Yarn to Home Textile
  - Increasing capacity of high margin Value-Added Products Cotton Mélange Yarn & Cotton Blended Dyed Yarn
- State-of-the-art manufacturing facilities located at Rajasthan, Jammu & Kashmir, Himachal Pradesh and Gujarat
  - o 377,112 spindles capacity of Yarn
  - o 5 Million Meters Per Annum capacity of Home Textiles
- Global footprint with presence spans over 60 countries across Europe, North America, South-East Asia
- Longstanding relationship with marquee clients like Page Industries, Siyaram's, Donear, Shivalik Print, Digjam, Arrow, Grasim
- Strong Credit Ratings:
  - CARE AA- from CARE and Ind AA- with Outlook Stable from India Rating, A
     Fitch Group Company for long term bank facilities
  - CARE A1+ from CARE and Ind A1+ from India Ratings, A Fitch Group Company for short term bank facilities



### Journey from Spun-dyed yarn manufacturer to ...



#### ... strengthen end to end operations – Yarns to Home Textile

15

SUHE



#### **Board of Directors**

Mr. C.S. Nopany	Executive Chairman
Mr. U.K. Khaitan	Independent Non Exec Director
Mr. Amit Dalal	Independent Non Exec Director
Mr. Rajan Dalal	Independent Non Exec Director
Ms. Sonu Bhasin	Independent Non Exec Director
Mr. Rajiv K. Podar	Independent Non Exec Director
Dr. Mahmoodur Rahman	Independent Non Exec Director
Mr. Dilip Ghorawat	Whole Time Director & Chief Financial Officer



#### **Key Executives**

Mr. S.K. Khandelia	President & CEO
Mr. D.R. Prabhu	Company Secretary





## **Competitive Advantages**

## **Competitive Advantages**



Yarn – Consistent capacity addition over years

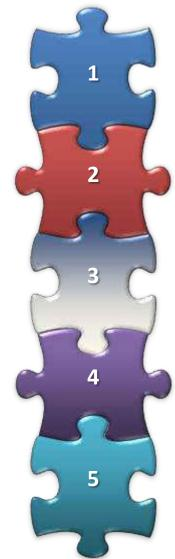
Home Textile... doubling capacity by FY17



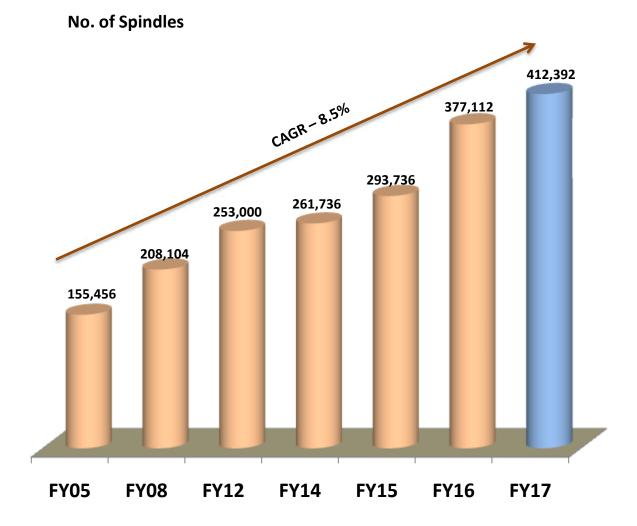
State of the art manufacturing facilities

Wide Distribution Network and Marquee Clientele

**Diverse and Wide Product Portfolio** 



## Yarn - Consistent capacity addition over the years



 Invested in modernization
 56% of spindle age are less than a decade old

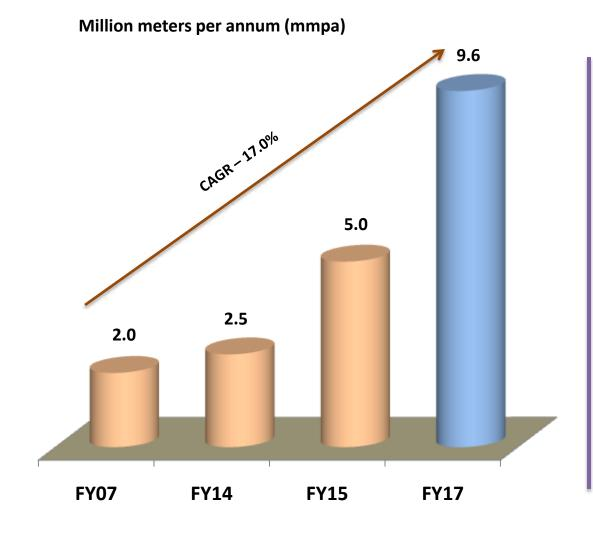
SUH

textiles and industries limited

- Increasing share of Valueadded product portfolio
  - o Cotton Mélange Yarn
  - Dyed Synthetic Yarn
- Larger Scale of Production
   leading to better
   utilization of resources

## Home Textile... Doubling capacity by FY17





- Entered the Home Textiles segment in 2006-07
- Capacity to expand by 4.6 mmpa to 9.6 mmpa by FY17
- Product range includes
  - Furnishing Fabrics
  - Curtain Fabrics
  - Upholstery Fabrics
  - Bedcovers and Bedspreads
- Current Capacity utilisation over 80%
- Contributes ~5% to the overall revenues to Company

## **State-of-the-art Manufacturing facilities...**



	Chenab         Textile Mills	Rajasthan         Textile Mills	Birla         Textile Mills	Damanganga         Home Textile
Location	Kathua, Jammu & Kashmir	Bhawanimandi, Rajasthan	Baddi, Himachal Pradesh	Daheli, Gujarat
Products	<ul> <li>Cotton Mélange Yarns</li> <li>Man-made Fibre Yarns</li> </ul>	<ul><li>✤ Cotton Yarns</li><li>✤ Man-made Fibre Yarns</li></ul>	<ul><li>Cotton Yarns</li><li>Man-made Fibre Yarns</li></ul>	Home textiles furnishings
Capacity	96,104 Spindles for Cotton Mélange Yarns; 107,200 Spindles for Man-made Fibre Yarns	90,432 Spindles	83,376 Spindles	5 million metres per annum
	Strategically located near the marketing centers			

## Wide distribution network and marquee clientele



# Presence and strong brand image across globe in over 60 countries...



Evolved as vendor to...



SHIVALIK PRINTS LTD









...partner to a comprehensive textile solution provider

Expanded global foot print to 10 new location in FY15... ...De-risk over dependence on few geography

### **Diverse and Wide Product Portfolio**



#### One stop shop for all kinds of spun dyed yarns

- Focus on value added yarns that fetched superior realisations like Cotton Mélange Yarn, Dyed Synthetic Yarn
- Diversified offerings with presence across value chain with
  - Yarns & Home Textile





#### ... helps to navigate trend shifts

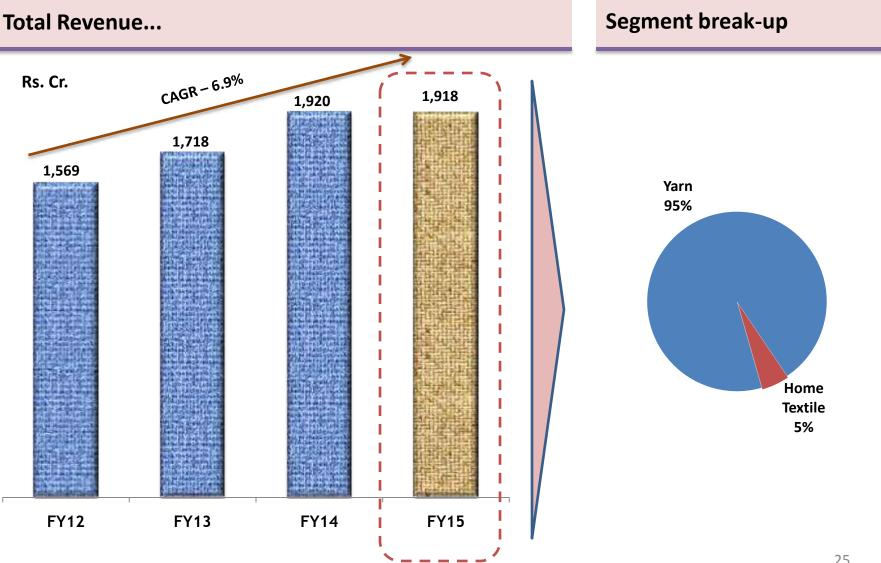




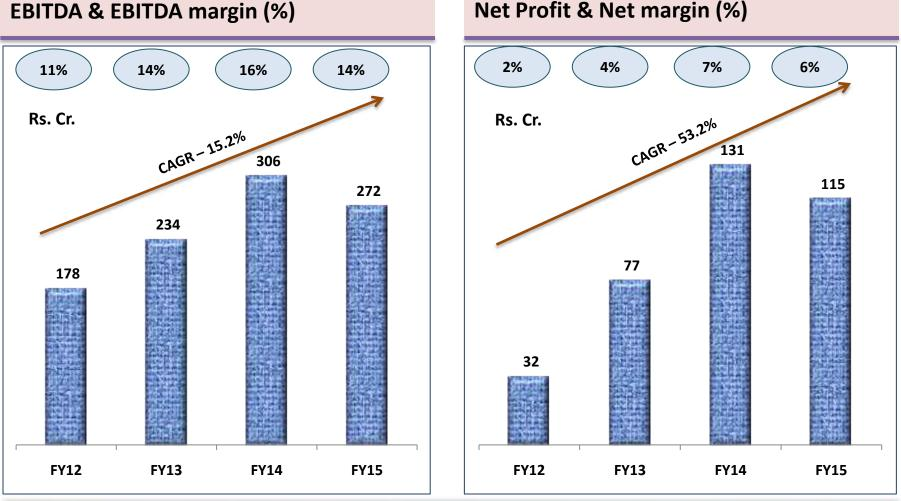
## **Annual Financial Highlights**

## **Stable Revenue Growth...**







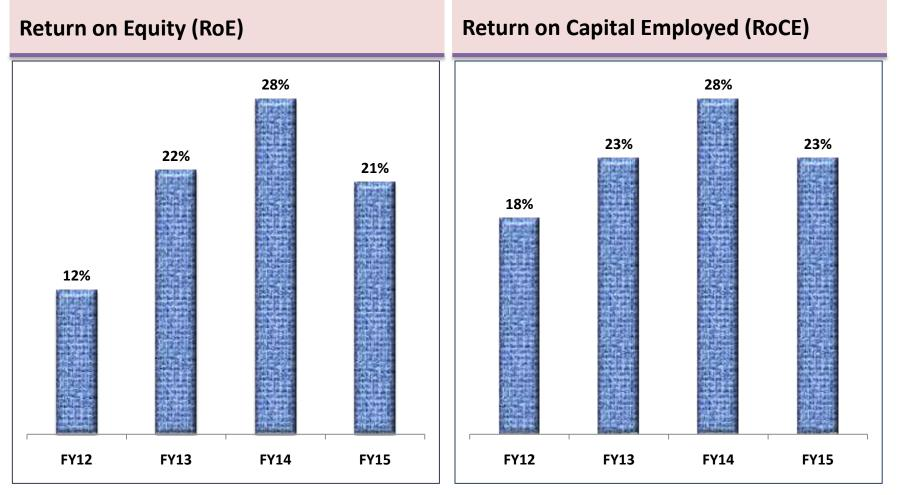


EBITDA & EBITDA margin (%)

Increasing share of Value Added Products in Portfolio likely to help margin improvement

## ... healthier return ratios in the industry





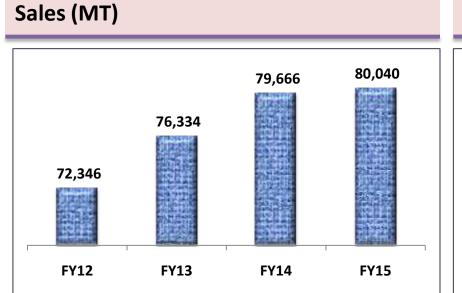
RoE = Profit After Tax/Networth

RoCE = EBITDA/Capital Employed (Networth + Debt)

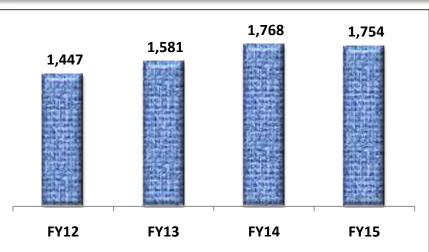
Consistently generating over 20% Return

### **Yarn – Operational Performance**

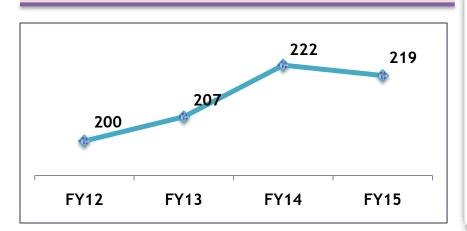




#### Revenue (Rs. Cr.)



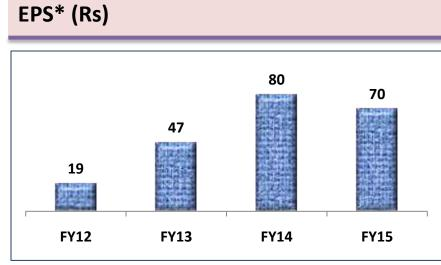
#### Average Sales Realisation (Rs./ Kg)





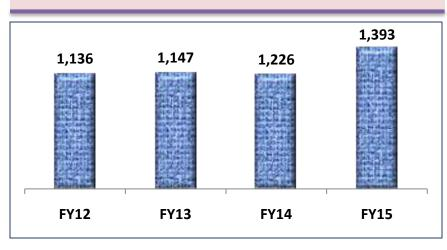
### **Key Ratios**



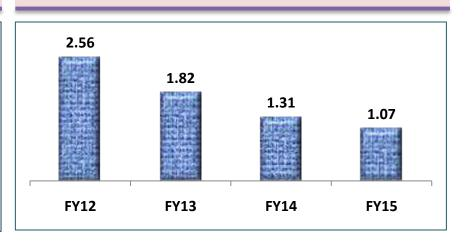



\* Adjusted figures post incorporating bonus effects (Company allotted Bonus shares in the ratio of 1:2 during June 2013)

#### Gross Block (Rs. Cr.)



#### **Total Debt/Equity Ratio (x)**







	Rs. Crs.		USD mn			
Particulars	FY13	FY14	FY15	FY13	FY14	FY15
Total Revenues	1,718	1,920	1,918	324	337	315
EBITDA	234	306	272	44	54	45
EBITDA Margin %	14%	16%	14%	14%	16%	14%
PAT	77	131	115	15	23	19
PAT Margin %	4%	7%	6%	4%	7%	6%
Total Assets	1,149	1,273	1,341	217	223	220
Net Worth	346	462	558	65	81	92
Long Term Debt	338	267	339	64	47	56
Total Debt	652	630	598	123	111	98
ROCE	23%	28%	23%	23%	28%	23%
ROE	22%	28%	21%	22%	28%	21%
Long Term Debt – Equity	1.0	0.6	0.6	1.0	0.6	0.6
EPS* - Basic & Diluted	47	80	70	0.9	1.4	1.1

\*Adjusted figs post incorporating bonus effect (during June 2013, STIL allotted bonus shares in the ratio 1:2) USD calculations based on Avg rate: FY13: Rs. 53/ USD; FY14: Rs. 57/USD; FY15: Rs. 61/USD

Sutel textiles and industries limited



## **Business Outlook**

### **Business Outlook**



01	Niche Value Added Products           Consistent production of high margin value added products to result in greater proportion of Cotton Mélange and Cotton Blended Dyed Yarn in the overall mix
02	Growing Core Business Acquisition of BTM & enhancing spindles capacities towards manufacturing Cotton Mélange and Cotton Blended Dyed Yarn to offer synergies and economies of scale

	Renewed Focus on Core Business
03	Sharpened focus on core yarn business coupled with renewed strategy for home textile segment to result in improved and diversified product mix

Capacity ramp up of value added items, increased capacity under home textile business and lowering of leverage to drive margins and profitability

	2

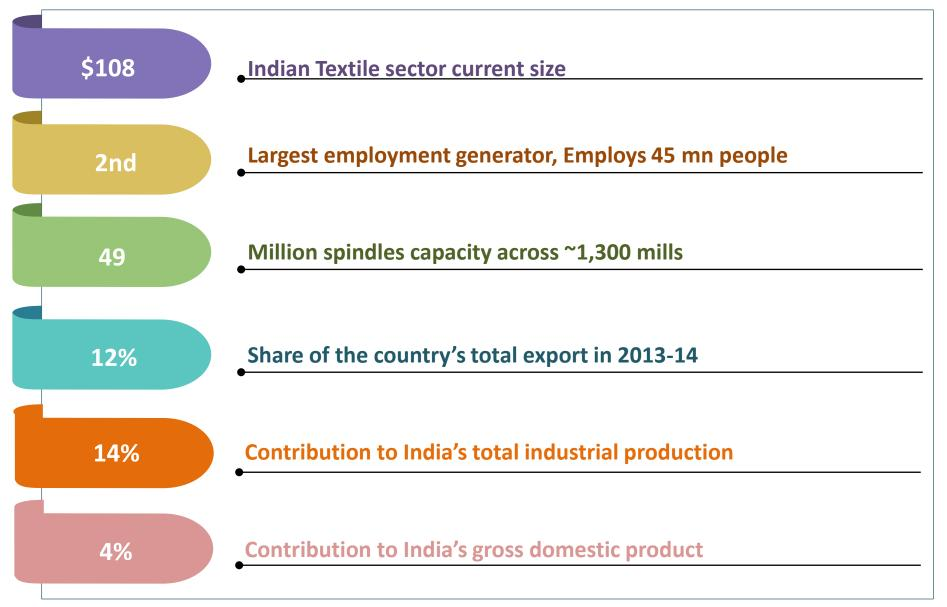
04

#### **Growth Drivers**

Changing lifestyle, rising disposable income, demand for quality products, recovery in developed economies; rising labor cost & instability in neighboring countries

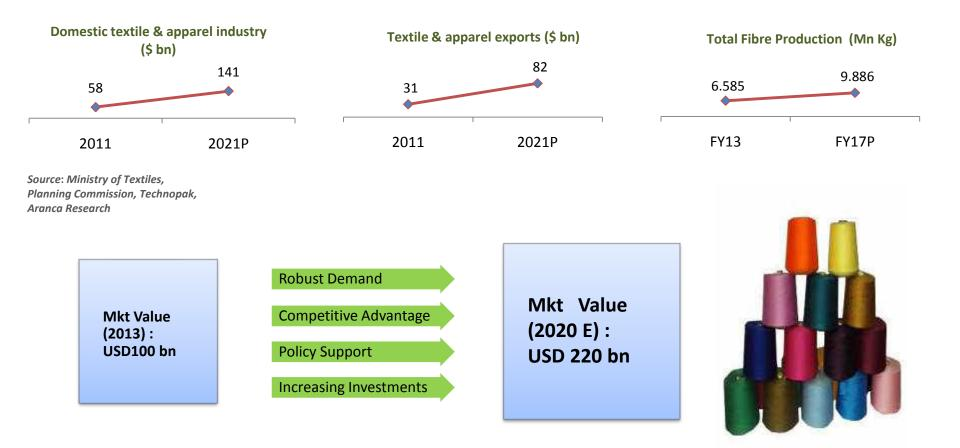
### **Indian Textile Sector - Present**





### **Indian Textile Sector - Potential**





The sector is expected to witness significant growth resulting in expanding from present size - \$100bn in 2013 to \$220bn by 2020

## About Us



Sutlej Textiles and Industries Ltd, an ISO 9001:2008 certified Company, is one of India's largest spun dyed yarn manufacturer. Under the leadership of Mr. C S Nopany, Chairman of STIL, a Chartered Accountant and Master of Science in Industrial Administration from Carnegie Mellon University, the Company has focused on value added yarns namely – Dyed Yarn, Cotton Mélange yarn, Modal yarn, Tencil yarn, Bamboo yarn, Linen blended yarn etc. and build significant presence across the value chain. Over the years, the Company has also successfully carved out a niche for itself and emerged as a leading player in the dyed yarn segment. The total spinning capacity post the acquisition of BTM, has increased to 377,112 spindles.

STIL has a strong global clientele and exports to almost 61 countries. It has presence across major developed and emerging economies like Australia, Argentina, Bangladesh, Bahrain, Belgium, Brazil, Canada, China, Chile, Cuba, Egypt, France, Germany, Hong Kong, Italy, Morocco, New Zealand, Peru, Philippines, Poland, Portugal, Russia, Saudi Arabia, Sri Lanka, Turkey, United States of America, the United Arab Emirates (UAE), The United Kingdom and Vietnam, among others.

STIL has also been recipient of numerous prestigious awards like Niryat Shree – Gold trophy award for its Export performance in spun yarn; Gold trophy by SRTEPC for best performance for export of fabrics to focused Latin American countries and Silver trophy by SRTEPC for Second best export performance in spun yarn category. Sutlej has been conferred with "Three Star Export House" Certificate from Government of India.

#### For further information, please contact:

Company :	Investor Relations Advisors :
Sutlej Textiles and Industries Ltd CIN: L17124RJ2005PLC020927	Stellar IR Advisors Pvt. Ltd.
Mr. Dilip Ghorawat Whole Time Director & CFO	Ms. Savli Mangle - <u>msavli@stellar-ir.com</u> Mr. Vikash Verma - <u>vikash.verma@stellar-ir.com</u>
dilipg@sutlejtextiles.com Tel: +91 22 4219 8800 www.sutlejtextiles.com	Tel: +91 22 2823 0380/81 www.stellar-ir.com



# **THANK YOU**

